inserts with screw fixing centre distance:

44 x 27 mm

57 x 27 mm

1 branch-off T-BOX coupling



NEW

1 branch-off T-BOX coupling to be fitted on DIN rails



description

for 2 hoods with lever and gasket "44.27" size and one CHI housing "44.27" (size

for 2 hoods with lever and gasket "44.27" size and one CHI housing "57.27" (1) size

for 2 hoods with lever and gasket "44.27" size and one CHI housing "44.27" (A) size

for 2 hoods with lever and gasket "44.27" size and one CHI housing "57.27" (A) size

part No.

CYG 06H06

CYG 06H10

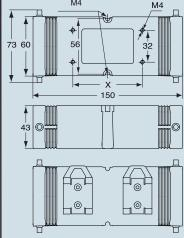
CYG 06H06D

part No.

CYG 06H10D

dimensions in mm

CYG...H06D / H10D



part No.	Х
CYG 06H06D	70
CYG 06H10D	83

How to use the CYG 06H branch coupling

The cables are branched off by using the CYG 06H coupling in the 1 or 2 branch-off versions. Multi-pole inserts "44.27" size can be fitted inside the

two side recesses.

The entire unit can be used with one lever hoods complete with connector inserts. The front faces can be fitted with "44.27" and/or "57.27"

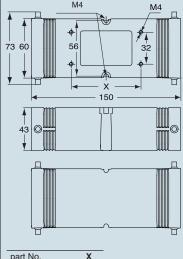
size bulkhead housings. The coupling may also be used as an adapter by using

a combination of different insert versions. The CHC 06 LG cover may be used to close the coupling side faces.

In the branch-offs, the CSS series dual spring terminal inserts allow two wires to be connected without having to fit additional terminals inside the coupling.

dimensions in mm

CYG...H06 / H10



part No.	Х
CYG 06H06	70
CYG 06H10	83


part No.	Ø	0
	CHI	CHV LG *
CYG 06H06	06	06
CYG 06H10	10	06
CYG 06H06D	06	06
CYG 06H10D	10	06

* the following enclosures may also be used: MHV / CAV / MAV / CFV / MFV 06 LG



(certification being applied)

dimensions shown are not binding and may be changed without notice



CYG - CHI special design enclosures



enclosures:

size "44.27".....from page 176 size "57.27".....from page 184

inserts with screw fixing centre distance:

44 x 27 mm 57 x 27 mm





NEW

2 branch-off T-BOX coupling



NEW

description

for 2 **©** "44.27" size hoods with lever and gasket and 1 "44.27" **©** size fixing side CHI housing and one "57.27" **②** size CHI housing

for 2 **©** "44.27" size hoods with lever and gasket and 1 "57.27" **③** size fixing side CHI housing and one "44.27" **③** size CHI enclosure

for 2 **@** "44.27" size hoods with lever and gasket and two "44.27" **①** and **③** size CHI housing

for 2 **@** "44.27" size hoods with lever and gasket and two "57.27" **@** and **③** size CHI housing

part No.

CYG 06H0610

CYG 06H1006

CYG 06H0606

part No.

CYG 06H1010

How to use the CYG 06H branch coupling

The cables are branched off by using the CYG 06H coupling in the 1 or 2 branch-off versions.

Multi-pole inserts "44.27" size can be fitted inside the two side recesses.

The entire unit can be used with one lever hoods complete with connector inserts.

The front faces can be fitted with "44.27" and/or "57.27"

size bulkhead housings.
The coupling may also be used as an adapter by using

a combination of different insert versions.

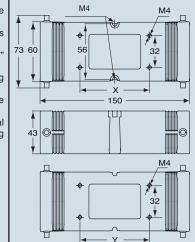
The CHC 06 LG cover may be used to close the

The CHC 06 LG cover may be used to close the coupling side faces.

In the branch-offs, the CSS series dual spring terminal inserts allow two wires to be connected without having to fit additional terminals inside the coupling.

dimensions in mm

CYG...H0610 / H1006 and CYG...H0606 / H1010



part No.	Х	Υ
CYG 06H0610	83	70
CYG 06H1006	70	83
CYG 06H0606	70	70
CYG 06H1010	83	83

part No.	A	0	Θ
	CHI	CHI	CHV LG *
CYG 06H0610	06	10	06
CYG 06H1006	10	06	06
CYG 06H0606	06	06	06
CYG 06H1010	10	10	06

* the following enclosures may also be used: MHV / CAV / MAV / CFV / MFV 06 LG



(certification being applied)

dimensions shown are not binding and may be changed without notice

